Minorités linguistiques et société Linguistic Minorities and Society



Determinants of self-rated health of Francophone seniors in a minority situation in Canada

Hubert Tote Alimezelli, Anne Leis, Chandima Karunanayake and Wilfrid Denis

Number 3, 2013

URI: https://id.erudit.org/iderudit/1023804ar DOI: https://doi.org/10.7202/1023804ar

See table of contents

Publisher(s)

Institut canadien de recherche sur les minorités linguistiques / Canadian Institute for Research on Linguistic Minorities

ISSN

1927-8632 (digital)

Explore this journal

érudit

Cite this article

Alimezelli, H. T., Leis, A., Karunanayake, C. & Denis, W. (2013). Determinants of self-rated health of Francophone seniors in a minority situation in Canada. *Minorités linguistiques et société / Linguistic Minorities and Society*, (3), 144–170. https://doi.org/10.7202/1023804ar

Article abstract

Current trends show that governments and health institutions in Canada and other developed nations are responding inadequately to the growing need for health services of the increasingly aging population. The Analysis of Statistics Canada's 2006 post-census Survey on the Vitality of Official Language Minorities show that in addition to age and other socio-demographic determinants, linguistic barriers affect the self-rated health of seniors of official languages living in a minority situation. This study suggests among other things a greater understanding of Official language minorities' contextual realities, the improvement of both the linguistic environment and services in the minority language.

Tous droits réservés © Institut canadien de recherche sur les minorités linguistiques / Canadian Institute for Research on Linguistic Minorities, 2013

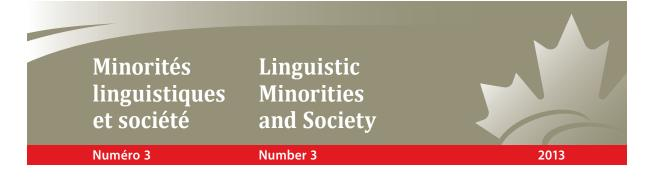
This document is protected by copyright law. Use of the services of Érudit (including reproduction) is subject to its terms and conditions, which can be viewed online.

https://apropos.erudit.org/en/users/policy-on-use/

This article is disseminated and preserved by Érudit.

Érudit is a non-profit inter-university consortium of the Université de Montréal, Université Laval, and the Université du Québec à Montréal. Its mission is to promote and disseminate research.

https://www.erudit.org/en/



Determinants of self-rated health of Francophone seniors in a minority situation in Canada

Hubert Tote Alimezelli

Department of Community Health and Epidemiology University of Saskatchewan

Chandima Karunanayake

Canadian Centre for Health and Safety in Agriculture University of Saskatchewan

Anne Leis

Department of Community Health and Epidemiology University of Saskatchewan

Wilfrid Denis

Department of Sociology, St. Thomas Moore College University of Saskatchewan

Résumé

La tendance actuelle montre que les institutions des services de santé et les gouvernements répondent de façon inadéquate aux besoins de plus en plus nombreux d'accès aux services de santé par les populations vieillissantes du Canada et d'autres pays développés. Après l'analyse de l'enquête post-censitaire 2006 de Statistiques Canada sur la Vitalité des Minorités de Langue Officielle, cette étude démontre qu'outre l'age, et en plus d'autres déterminants, les barrières linguistiques auxquelles font face les aînés de langue officielle en situation minoritaire affectent davantage l'autoévaluation de leur santé. Cette étude suggère quelques pistes de solution dont la compréhension des réalités contextuelles, l'amélioration de l'environnement linguistique et des services de santé dans la langue minoritaire.

Abstract

Current trends show that governments and health institutions in Canada and other developed nations are responding inadequately to the growing need for health services of the increasingly aging population. The Analysis of Statistics Canada's 2006 post-census Survey on the Vitality of Official Language Minorities show that in addition to age and other socio-demographic determinants, linguistic barriers affect the self-rated health of seniors of official languages living in a minority situation. This study suggests among other things a greater understanding of Official language minorities' contextual realities, the improvement of both the linguistic environment and services in the minority language.

Introduction

Minority Francophone Seniors: A Vulnerable Population

Canada's population is aging rapidly as more and more people live longer than previous generations. Life expectancy in Canada increased from 60 years in 1922 to 74.9 years in 1979 to 80.4 years in 2005 (Statistics Canada, 2010; Human Resources and Skills Development Canada, 2010). It is anticipated that in 2026, one in five Canadians will be 65 years and over, compared to one in eight Canadians in 2001 (Government of Canada, 2010). This growing trend has significant ramifications regarding not only health care expectations and demands, but also the overall burden on the healthcare system. Seniors need more health services than the general population because of age-related health issues (Young et al., 2006; The Canadian Health Services Research Foundation, 2010; Suwal, 2007). For example, among those 65 and over, physical falls account for over 85% of injury hospitalization, which is significantly higher than in the general population (Public Health Agency of Canada, 2010).

Most Canadians assume that health care is equally accessible to everyone thanks to Canada's universal Medicare system. However, recent research in Canada and in Europe indicates that access to health care varies greatly depending on socioeconomic, geographic, and cultural factors (Plouffe, 2003; Franzini & Giannoni, 2010; Crawford et al., 2009). For example, among the general Canadian population, it has been shown that people in the lowest socioeconomic group are 5 times more likely to suffer from a chronic condition; this may be attributed to added stressful life conditions, geographic disparities, and systematic lack of investment in social capital (Frohlich, Ross, & Raymond, 2006).

In addition, compelling evidence demonstrates that language barriers have an adverse effect on access to health services (Gany & Ngo-Metzger, 2007; Shyve, 2007) and on quality care (Smedley, Stith, & Nelson, 2003). For example, a study on mortality trends in Canada from 1971 to 1996 showed that older, non-English speaking less educated women were less likely to use cervical cancer screening programs and therefore were at higher risk of morbidity and mortality (Wilkins, Berthelot, & Ng, 2002). In a qualitative study conducted in Ontario, minority Francophone women reported linguistic and cultural barriers while dealing with their breast cancer diagnostic and treatment (Austin, 2004). A low number of French-speaking health professionals and the difficulty of identifying them were also found to impede the availability of services in French and this situation was worse in rural settings due to healthcare workers' tendency to cluster in urban centres (Marmen & Delisle, 2003).

Scattered across Canada in a predominantly Anglophone environment, minority Francophone seniors face important challenges regarding access to and use of health services in their own language (Bouchard, Gilbert, Landry, & Deveau, 2006). Early evidence

from studies in the Canadian context suggests that French-speaking minorities may be in poorer health condition than the English-speaking majority population (Bouchard, Gaboury, Chomienne, Gilbert, & Dubois, 2009). According to Bowen (2004), minority linguistic groups such as Francophone seniors outside Quebec are at increased risk of illhealth due to their lower access to health services in their own language, diagnostic errors and poor patient-provider communication. When these language barriers are accompanied by challenges due to age, this may have an even greater impact on health. The research reported here is based on data collected by Statistics Canada in the 2006 post-census survey on the Vitality of Official Language Minorities (SVOLM) and is designed to explore factors associated with self-rated health in Francophone seniors.

Objectives

The objectives of the study were threefold: 1) to assess the determinants of self-rated health of minority Francophone seniors; 2) to compare them with those associated with self-rated health in minority Anglophone seniors in Quebec; and 3) to determine what significantly affects self-rated health among younger Francophone seniors compared to older seniors of the same language group.

Data Source and Methods

The Survey on the Vitality of Official-Language Minorities (SVOLM)

The study used data from the Survey on the Vitality of Official-Language Minorities which was carried out by Statistics Canada following the May 2006 census and covered the 10 Canadian provinces and three territories. The adult portion of the survey targeted persons aged 18 years and over who belonged to official-language minorities. Every fifth respondent household on the list of members of official language minorities received a letter of introduction about the survey inviting them to respond to a telephone interview of approximately 40 minutes. A computer assisted direct entry method by interviewers as the interview unfolded over the telephone ensured more data accuracy and minimized reporting errors and biases. It yielded a response rate of 63% for 19,345 adults who completed the questionnaire. Of this sample, 12,376 were Francophone respondents in all Canadian provinces and territories except Quebec while 6,969 were Anglophone respondents in Quebec. Among the 36 modules of the survey questionnaire the health module consisted of questions on self-rated health, importance of being served in one's own language, access to and utilization of health services in the minority language such as physicians, nurses, telephone health lines, and hospital/clinics/health centres.

Guiding framework and selection of variables

The Behavioural Model of Health Services Use, which was adapted for this study as seen in Figure 1 below, was initially developed by Andersen to better circumscribe factors that might impact perceived and objective health status as well as consumer satisfaction. Such factors were grouped into three categories: the external environment, the population characteristics and health behaviours including personal health practices and use of health services (Andersen & Newman, 1973).

Within the health module of the SVOLM, the question: "In general would you say your health is: excellent, very good, good, fair, poor?", otherwise called "self-rated health", was answered by all respondents. According to the literature, this single question has been shown to be a valid and robust measure of subjective health (Lekander, Elofsson, Neve, Hansson, & Undén, 2004; Mavaddat et al., 2010). Therefore self-rated health was chosen as the primary outcome variable.

The selection of explanatory or independent variables was guided by the Andersen model, the literature on self-rated health, the researchers' knowledge of Francophone seniors living in a minority context and the available information within the SVOLM modules. Variables pertaining to the external environment included the following: *concentration of minority language community, vitality of minority language community,* and *visibility of minority language community*. The variable *concentration of minority language community*. The variable *concentration of minority language community* referred to the proportion of members of the minority language within their municipality of residence, *vitality of minority language community* referred to people's appraisal of the vitality of their minority language community. The variable *visibility of minority language community language community* in businesses, in the media, in services provided by the federal government and in services provided by the provincial government. The categories for this new variable were: *weak visibility, intermediate visibility* and *strong visibility*, with *weak visibility* as the reference category. Visibility referred to the perception of the minority language in the media, community, and within government institutions.

For the population characteristics, the predisposing variables included the following information: *sex, age, marital status, residence (rural or urban), regions (location), sense of belonging to minority language community, importance attached to health services in the minority language.* The enabling resources variables are *education, income, literacy level, and social support.* The *social support* variable referred to likely people or services besides spouse to turn to in case of illness. The initial income variable was re-coded into a new variable called *Low Income Cut-off (LICO)* with categories of below and above \$25,000. *LICO* is a poverty threshold developed by Statistics Canada with the established cut-off point at \$23,300. In this study it was rounded to \$25,000 because of the SVOLM income variable

pre-set categories (Citizenship and Immigration Canada, 2010; Statistics Canada, 2010). The Need component which often refers to particular health issues did not yield sufficient, relevant information from the survey due to missing cases or data. The Health Behaviour component of the model included the following variables: use of *doctor's services (less than three times, regularly, often), use of nurse services (yes/no), hours spent watching TV as an indicator of sedentary behaviour (with 14 hours per week as cut-off point), physical activity (defined as practising sports sometimes, regularly, or often), and a combined variable called <i>use of health services (Place)* including hospital, clinic, telephone health line, defined as place of health services use other than the regular physician's office. The cut-off point of 14 hours of TV per week is a threshold based on an average of two hours of TV watching daily, which research has consistently shown to have a negative impact on health (Katzmarzyk & Lee; 2012).

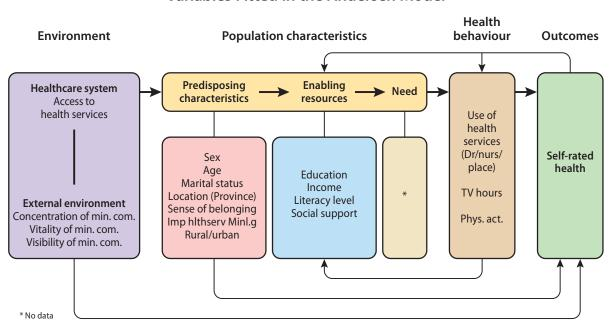


Figure 1 Variables Fitted in the Andersen Model

Sample description

Out of 19,345 adults respondents, 60% were 50 and over with 4,888 Francophone seniors and 3,161 Anglophone seniors in Quebec. According to Statistics Canada criteria, a "Francophone" outside Quebec was defined as an adult whose mother tongue was French, or who spoke French at home, or who knew French as his/her first official language spoken, or was interviewed in French, and an "Anglophone" in Quebec was similarly defined (Corbeil, Grenier, & Lafrenière, 2006). As shown in Table 1, the Territories had to be excluded from the analysis because the sample size was too small. Data was collected in each province but for analysis purposes, it was grouped into broader regions except for Ontario (See Table 2).

Location	Provincial and/or sub	o-provincial sampl	es	Total sample size	
	Newfoundland & Labrado	or	189		
	Prince Edward Island		256		
Maritimes	Nova Scotia		298	1.0.45	
Maritimes		North	394	1,845	
	New Brunswick (1,102)	South East	387		
	Rest		321		
	North East		386		
	South East		411		
Ontario	Ottawa		385	1,754	
	Toronto		253		
	Rest		319		
	Manitoba378Saskatchewan302				
Western provinces			302	1 220	
Western provinces	Alberta 334		1,289		
	British Columbia 275		275		
Total	All provinces/regio	ns except Queb	ec	4,888	
Quebec	All of Q	uebec		3,161	
Territories	Yukon, Nunavut and the	e Northwest Terri	itories	Excluded	

Table 1Study Sample with Geographic Breakdowns

Statistical analyses

Descriptive analysis

Descriptive analyses including frequencies, cross tabulations, and bivariate linear regression analyses were carried out using SPSS 19. The outcome variable of self-rated health had five categories coded as follows: 1-Excellent, 2-Very Good, 3-Good, 4-Fair, 5-Poor. All potential variables to be considered for the model building phase of the multiple linear regression were coded appropriately either as binary variables with categories 0 and 1 or as a dummy variable for variables with more than two categories. The reference category coded as 0 was generally applied to categories with the highest number of cases.

A frequency analysis of all variables of interest led to the exclusion of variables with a high percentage of missing cases i.e. 10% and over. Some of them were nevertheless included in cross tabulation analyses to provide some context but could not be considered during the model building phase. Cross-tabulations were generated between some key independent variables and the outcome variable *self-rated health* which for this part of the analysis was combined as follows: (1) *poor and fair*, and (2) *good, very good, and excellent* (Table 2)

for better interpretation of results. The outcome variable *self-rated health* was assumed to be continuous. Consequently, a bivariate linear regression analysis was carried out in order to examine the association between each potential independent variable with the outcome variable *self-rated health*. Some variables were excluded from further consideration when no statistically significant association with self-rated health was found.

Multiple linear regression

Multiple linear regression was used for this study because of its robustness in the multivariable analysis design, but also because unlike all other procedures that were examined, its key assumptions of linearity, independence of errors, equality of variances (homoscedasticity) and normality were all verified (Duke University, 2010; Pires & Rodrigues, 2007). The normal P-P plot of regression standardized residual showed that expected and observed values yielded excellent linearity. The Durban-Watson test statistic was used to evaluate the independence of errors; it yielded a value of 1.925 (~2) very close to 2 which showed that there was no serial correlation of errors (Duke University, 2010; Hor & Majithia, 2005). As for homoscedasticity, the plot of standardized residuals (ZRESID) with standardized predicted values (ZRESID) showed constant variance of the errors. Finally, a histogram of the standardized residuals with a bell curve confirmed that the assumption of normality was met.

A manual backward selection approach done through SPSS 19 was used since all potential explanatory variables were included in the model initially. Variables were eliminated on the basis of secondary importance as found in the literature and of non-significance (P > 0.05). However, some key variables such as age, sex, urban/rural, income and education were kept in the model because they are shown in the literature to be influential and might also be confounding factors.

The standard errors and confidence intervals yielded by SPSS were not accounted for due to the complex survey design methodology. In order to have correct standard errors and confidence intervals bootstrapping was done through SUDAAN (Phillips, 2004).

Results

The descriptive output showed that within the sample of 4,888 Francophone seniors, females represented 55.7% of the sample and people aged 50 to 64 years accounted for over 59% of the sample. In addition, over two thirds of the seniors had a partner (69.9%).

Cross-tabulations (See Table 2) showed that for the variable *importance of health services in the minority language*, those who felt that it was important to receive health services in French (minority language) rated their health significantly less favourably than those who

		Self-ra	ted health	
Independent variables of interest		Poor to fair	Good to excellent	P-value
Importance of health services	Important	24.2	75.8	0.000
in minority language	Not important	20.8	79.2	0.000 0.000 0.000 0.000 0.000 0.000
Rural/urban	Urban	22.8	77.2	0.000
Kurai/urban	Rural	22.3	77.7	0.000
Visibility of minority	Strong	22.7	77.3	0.000
language community	Weak	22.6	77.4	0.000
1 mo	50-64 yrs	17.4	82.6	0.000
Age	65+ years	30.2	69.8	0.000
Sex	Female	22.7	77.3	0.000
Sex	Male	22.5	77.5	0.000
	Maritimes	26.7	73.3	
Location	Ontario	21.6	78.4	0.000
	West	20.1	79.9	

Table 2Cross-tabulations of Self-rated Health and Selected Variablesfor Francophone Seniors (Values in %)

thought it was not important. Those living in urban areas rated their health slightly less favourably than their rural counterparts. This difference was statistically significant. In addition, minority Francophones between 50 and 64 years rated their health significantly higher than those 65 years and over. Finally, seniors who stated that their community had a *strong Francophone visibility* rated their health slightly less favourably than those living in communities with *weak visibility*. Finally, Francophones in the West tended to rate their health better than those in Ontario and significantly better than those in the Maritimes.

Factors Affecting Self-rated Health Appraisal Among Francophone Seniors in Minority Situation

The results presented below (See Table 3) follow the Andersen model's categories, as described in the methods section. Since the outcome variable *self-rated health* was coded (1-Excellent, 2-Very Good, 3-Good, 4-Fair, 5-Poor.), the signs of beta coefficients in the multiple linear regression output should be interpreted accordingly with the minus (-) sign indicating better self-rated health and the plus (+) sign indicating poorer self-rated health.

In the external environment component, *concentration* and *vitality of minority language community* were both significantly associated with self-rated health (p < 0.05). More specifically, minority Francophone seniors living in *high concentration areas* compared

Factors	s Associated with Minority	riancop	nones	Sen-faleu	пеани	
Factors		Beta	SE	CI	Wald F	P-value
Intercept		3.01	0.11	(2.81; 3.22)	820.89	0.0000
Importance of health se						
in minority language [r	•	-0.07	0.05	(-0.17; 0.03)	1.86	0.1731
Doctor services	Saw doctor less than three times	-0.43	0.05	(-0.53; -0.33)	73.15	0.0000
	Saw doctor often	0.45	0.07	(0.31; 0.59)	40.81	0.0000
	Saw doctor regularly (ref)					
Use of nurse services [y		0.17	0.05	(0.07; 0.28)	10.29	0.0014
Location	Western provinces	-0.13	0.06	(-0.25; -0.01)	4.24	0.0397
	Maritime provinces	0.05	0.05	(-0.05; 0.16)	1.06	0.3025
	Ontario (ref)					
Sex [male/female (ref)]		0.05	0.05	(-0.04; 0.15)	1.33	0.2486
Age [65+ years/50-64 y		-0.04	0.07	(-0.18; 0.09)	0.38	0.5379
Marital status [no partr		0.12	0.05	(0.02; 0.23)	5.14	0.0236
Education	High school education	-0.34	0.07	(-0.48; -0.2)	21.83	0.0000
	Post-secondary education	-0.22	0.09	(-0.41; -0.04)	5.95	0.0149
	Less than high school (ref)					
Sense of belonging	Belonging to Francophone group	-0.18	0.08	(-0.34; -0.02)	5.02	0.0252
	Belonging to both Anglophone & Francophone groups	-0.09	0.07	(-0.23; 0.05)	1.67	0.1969
	Belonging to Anglophone group (ref)					
Vitality of minority land						
[strong/weak (ref)]		-0.16	0.05	(-0.25; -0.06)	9.72	0.0019
Social support	Support from community	0.15	0.05	(0.05; 0.26)	8.43	0.0038
	Support from nobody	0.32	0.12	(0.09; 0.55)	7.46	0.0064
	Support from family & friends (ref)					
Literacy Level (reading)	[poor/good (ref)]	0.27	0.06	(0.15; 0.39)	19.98	0.0000
Hours spent watching ⁻	TV [>14 hrs/<14 hrs (ref)]	0.15	0.05	(0.05; 0.24)	9.74	0.0019
Practice of sports	Practice sports sometimes	-0.15	0.06	(-0.26; -0.04)	6.7	0.0098
	Practice sports often	-0.28	0.07	(-0.42; -0.14)	15.24	0.0001
	Practice sports regularly (ref)					
Community visibility	Strong visibility	-0.11	0.06	(-0.23; 0.01)	3.25	0.0717
(visibility of language)	Medium visibility	-0.09	0.06	(-0.2; 0.02)	2.63	0.1055
	Weak visibility (ref)					
Low income cut-off [be	elow/above (ref)]	0.13	0.06	(0.02; 0.25)	5.07	0.0245
Rural/urban residence	[rural/urban (ref)]	-0.07	0.05	(-0.16; 0.03)	1.88	0.171
Concentration of mino [high/weak to medium	rity group	0.17	0.06	(0.06; 0.28)	8.87	0.003
Interaction between	Age*post-secondary education	-0.28	0.12	(-0.52; -0.04)	5.07	0.0246
sex and education leve		0.04	0.1	(-0.16; 0.24)	0.16	0.6849
	Age migh school cadeation	0.07	0.1	(0.10, 0.2-1)	0.10	0.00-19

Table 3Factors Associated with Minority Francophones' Self-rated Health

to those living in *weak to medium concentration areas* were more likely to report a poorer self-rated health. However, *strong vitality of minority language community* as opposed to *weak vitality* was associated with better self-rated health.

153

In the predisposing characteristics component of the Andersen model, the following variables, *marital status, location,* and *sense of belonging,* were found to be significantly associated with self-rated health (p < 0.05). With regard to *marital status,* the fact of *having a partner* compared to *having no partner* was associated with a better self-rated health. Also, living in *western provinces* compared to *Ontario* was associated with a better self-rated health. The dummy variable *living in the Maritimes* was not significant. In addition, Francophone seniors who felt they *belonged to the Francophone community* were more likely to rate their health higher than those who felt they *belonged to the Anglophone community*. However, belonging to both groups was not found to be statistically significant. In addition no significant differences were found between men and women and age groups.

In the enabling resources component of the Andersen model, *education, income, literacy level* and *social support* were all found to be statistically significantly associated with self-rated health. In terms of *literacy level*, having *poor reading skills* compared to having *good reading skills* was significantly associated with poorer self-rated health (p < 0.0000). Similarly, having an *income below the Low Income Cut-off (LICO)* was found to be associated with poorer self-rated health. *Having no social support* compared to *having support from family and friends* was also associated with poorer self-rated health. However, seniors who received *support from community resources and public institutions* tended to rate their health more poorly compared to those who received *support from family and friends*.

In the health behaviour component of the model, *watching TV for more than 14 hours a week, and physical activity,* were all statistically significantly associated with self-rated health. In fact, *watching TV more than 14 hours a week* compared to *less than 14 hours a week* was associated with poorer self-rated health. Conversely, *practising sports often* compared to *practising sports regularly* was associated with better self-rated health. Similarly, *practising sports sometimes* was also associated with better self-rated health. With regard to the use of health services, both of the following variables, *use of doctor services* and *use of nurse services*, were significantly associated with self-rated health. Unfortunately, *language of service* preference could not be assessed due to a high number of missing cases. As seen in Table 3 below, *seeing the doctor less than three times in a year*, as opposed to *regularly* was associated with better self-rated health. However, *seeing the doctor often* (more than six times a year) compared to *seeing the doctor regularly* (four to six times a year) was associated with a poorer self-rated health. Similarly, *use of nurse services* compared to *no nurse service use at all* was associated with a poorer self-rated health. One would expect then that use of doctor and nurse services is related to greater need and poorer health.

With regard to the interaction between age and education level, a graph of predicted probabilities (See Figure 1 in the Appendix) showed that in general, Francophone seniors aged 65 years and over had a higher probability of poorer self-rated health than those aged 50-64 years regardless of education levels.

154

Health Services Use by Francophone Seniors as a Determinant of their Self-rated Health

Using a multiple linear regression, a sub-analysis was conducted with a subsample of respondents who had accessed, at least once in the past twelve months, a doctor, a nurse, or any other place of health services. The resulting model (see Table 4) showed that *using hospital services* and *using clinic services* compared to *using no service at all* were each associated with poorer self-rated health. However, *the importance of receiving health services in the minority language* was not significantly associated with self-rated health among minority Francophone seniors who had accessed at least one health service.

Self-rated Health in Francophone Seniors Aged 50-64 Compared to those Aged 65+

As seen in Table 4, the variable *importance of health service in minority language* was not associated with self-rated health for Francophone seniors regardless of age groups. However, use of health services variables such as use of *doctor services* and *use of nurse services* were significantly associated with self-rated health for both age groups. The strength of the association for *doctor services* was similar across age groups but for *use of nurse services* the older age group showed a stronger association with self-rated health. With regard to the *concentration of minority language community*, seniors 65 years and over who lived in *areas of high concentration* as opposed to *weak to medium concentration areas* tended to rate their health more poorly than the younger age group living in the same areas.

Other notable findings include the association between the *vitality of the minority community* and self-rated health. In fact, seniors aged 50-64 who felt that the vitality of their minority community was strong tended to rate their health better than those who felt their community had weak vitality. This association was not significant for the older age group. Also, *receiving social support from community resources and public institutions* and *receiving no support at all* (as opposed to *receiving support from family and friends*) were each significantly associated with poorer self-rated health for the younger age group while not showing any association at all for the older age group. Similarly, *literacy level* and *hours spent watching TV* were all significantly associated to self-rated health for the 50-64 age group while there was no significance at all for the older age group. Conversely, *medium* and *strong visibility of minority language community* as opposed to *weak visibility* were each significantly

	Explanatory Factors of Self-rated Health of Francophones (by health services and age)	ated Heal	th of Franc	opnone	s (by hear	th servic	es and ag	e)	
				Francopl	Francophone seniors outside of Quebec	utside of Q	uebec		
Factors	Ē	rancophone	Francophone seniors main	Health	Health services	50-64 ag	50-64 age-group	65+ ag	65+ age-group
		Beta	P-value	Beta	P-value	Beta	P-value	Beta	P-value
Importance of healt	Importance of health services [no/yes (ref)]	-0.07	0.1731	-0.04	0.4614	-0.09	0.1682	-0.05	0.4939
Doctor services	Saw doctor less than 3 times	-0.43	0.0000	-0.41	0.0000	-0.43	0.0000	-0.42	0.0000
	Saw doctor often	0.45	0.0000	0.47	0.0000	0.49	0.0000	0.4	0.0000
	Saw doctor regularly (ref)								
Use of nurse services [no/yes (ref)]	s [no/yes (ref)]	0.17	0.0014			0.14	0.0431	0.26	0.0006
Location	Western provinces	-0.13	0.0397	-0.11	0.0903	-0.15	0.0783	-0.08	0.3614
(rest of Canada)	Maritime provinces	0.05	0.3025	0.01	0.7985	0.04	0.5996	0.08	0.2877
	Ontario (ref)								
Location	Montreal								
(in Quebec)	Outside of Montreal (ref)								
Sex [male/female (ref)]	f)	0.05	0.2486	0.04	0.376	0.11	0.093	-0.04	0.5989
Age [65+years/50-64 years (ref)]	4 years (ref)]	-0.04	0.5379	-0.05	0.5015				
Marital status [no partner/partner (ref)	artner/partner (ref)	0.12	0.0236	0.13	0.0195	0.14	0.0835	0.07	0.3332
Education	High school education	-0.34	0.0000	-0.31	0.0001	-0.28	0.0003	-0.38	0.0000
	Post-secondary education	-0.22	0.0149	-0.20	0.0226	-0.47	0.0000	-0.27	0.0036
	Less than high school (ref)								
Sense of	Belonging to Francophone group	-0.18	0.0252	-0.22	0.007	-0.21	0.0581	-0.13	0.248
belonging	Belonging to both Francophone & Anglophone groups	-0.09	0.1969	-0.12	0.1036	-0.12	0.222	-0.04	0.6788
	Belonging to Anglophone group (ref)	0							
Vitality of minority la [strong/weak (ref)]	Vitality of minority language community [strong/weak (ref)]	-0.16	0.0019	-0.16	0.0018	-0.18	0.0101	-0.13	0.0566

Explanatory Factors of Self-rated Health of Francophones (by health services and age) Table 4

155

				Francop	Francophone seniors outside of Quebec	outside of Q	uebec		
Factors	I	Francophone	Francophone seniors main	Health	Health services	50-64 aç	50-64 age-group	65+ age	65+ age-group
	I	Beta	P-value	Beta	P-value	Beta	P-value	Beta	P-value
Social support	Support from community resources & public institutions	0.15	0.0038	0.20	0.0006	0.17	0.0234	0.13	0.0789
	Support from nobody	0.32	0.0064	0.30	0.0271	0.36	0.0264	0.24	0.1123
	Support from family & friends (ref)								
Literacy level (reading) [poor/good (ref)]	g) [poor/good (ref)]	0.27	0.0000	0.29	0.0000	0.38	0000	0.13	0.126
Hours spent watching	Hours spent watching TV [>14 hrs/<14 hrs (ref)]	0.15	0019	0.13	0.0095	0.2	0.0026	0.06	0.3448
Practice of sports	Practice sports sometimes	-0.15	0.0098	-0.16	0.007	-0.15	0.0282	-0.16	0.0943
	Practice sports often	-0.28	0.0001	-0.28	0.0001	-0.29	0.0009	-0.26	0.0152
	Practice sports regularly (ref)								
Community visibility	Strong visibility	-0.11	0.0717	-0.11	0.1083	-0.03	0.7155	-0.24	0.0069
(visibility of	Medium visibility	-0.09	0.1055	-0.10	0.093	-0.04	0.6452	-0.19	0.0162
lallyuaye/	Weak visibility (ref)								
Low income cut-off [below/above (ref)]	below/above (ref)]	0.13	0.0245	0.12	0.0561	0.06	0.536	0.21	0.0052
Rural/urban residence [rural/urban (ref)]	e [rural/urban (ref)]	-0.07	0.171	-0.06	0.2391	-0.05	0.4086	-0.09	0.1861
Concentration of minority group [high/weak-med (ref)]	ority group)]	0.17	0.003	0.20	0.0006	0.15	0.0406	0.19	0.0251
Interaction between	Age*post-secondary education	-0.28	0.0246	0.27	0.0386				
sex and education level	Age*high school education	0.04	0.6849	0.16	0.9596				
Use of health	Hospital services			0.27	0.0000				
services (place)	Clinic services			0.16	0.0069				
	Other services			0.23	0.0768				
	Used no services (ref)								
		R ² :0	R ² : 0.250	R ² : (R ² : 0.259	R ² : 0	R ² : 0.258	R ² : 0	R ² : 0.203

Table 4 (cont'd)

156

associated with better self-rated health for the 65+ age group, but no significance was noted for the younger age group. Another important finding was that income was significantly associated with self-rated health for the older age group but not for the younger age group. In fact, being *below the LICO* for Francophone seniors aged 65+ as opposed to being *above the LICO* was associated with poorer self-rated health. Income levels as measured by being either above or below LICO did not affect the 50-64 age group.

157

Factors Affecting Self-rated Health Appraisal Among Francophone Seniors in Minority Situation Compared to Anglophone Minority Seniors in Quebec

The study also compared the results with Anglophone seniors living in Quebec, the other official language minority group. Table 5 below shows the beta coefficient and the p-values from the multiple linear regression output for Anglophone seniors living in Quebec side by side with that of Francophone seniors. As seen with the Francophone sample, Anglophone seniors living in Quebec were more likely to report poorer self-rated health if they used health services or used them more frequently.

For Anglophone seniors living in Quebec, the *importance of receiving health services in the minority language* was significantly associated with self-rated health. This was not the case for Francophone seniors outside of Quebec. Among Anglophone seniors in Quebec, those who reported that it was *not important to access health services in the minority language* were more likely to report a poorer self-rated health than those who thought it was important to do so.

With regard to the *concentration factor of the minority community*, and unlike the finding in the Francophone minority community, there was no significant association derived from the multiple linear regression model. Also surprisingly, *living in Montreal* as opposed to *living outside of Montreal* was not significantly associated with self-rated health.

Differences observed between the two populations with regard to other explanatory variables showed that *marital status*, *sense of belonging to the minority language community*, *social support* and *hours watching TV* were significantly associated with self-rated health among Francophone seniors outside of Quebec but not among Anglophone seniors in Quebec.

With regard to the interaction between age and education level, a graph of predicted probabilities (see Figure 2 in the Appendix) showed that generally, as was the case with Francophone seniors, Anglophone seniors aged 65 years and over had a higher probability of poorer self-rated health than those aged 50-64 years regardless of education levels.

Factors			one seniors de QC		one seniors QC
		Beta	P-value	Beta	P-value
Importance health service	s [no/yes (ref)]	-0.07	0.1731	0.25	0.0028
Doctor services	Saw doctor less than 3 times	-0.43	0.0000	-0.33	0.0000
	Saw doctor often	0.45	0.0000	0.46	0.0000
	Saw doctor regularly (ref)				
Use of nurse services [no/y	yes (ref)]	0.17	0.0014	0.16	0.0182
Location (rest of Canada)	Western provinces	-0.13	0.0397		
	Maritime provinces	0.05	0.3025		
	Ontario (ref)				
Location (in Quebec)	Montreal			-0.05	0.5006
	Outside of Montreal (ref)				
Sex [male/female (ref)]		0.05	0.2486	0.03	0.6375
Age [65+ years/50-64 yea	rs (ref)]	-0.04	0.5379	0.02	0.8175
Marital status [no partner/	partner (ref)	0.12	0.0236	0.08	0.21
Education	High school education	-0.34	0.0000	-0.09	0.3015
	Post secondary education	-0.22	0.0149	-0.24	0.011
	Less than high school (ref)				
Sense of belonging	Belonging to Francophone group	-0.18	0.0252	0.16	0.1922
	Belonging to both Francophone				
	& Anglophone groups	-0.09	0.1969	0.12	0.032
	Belonging to Anglophone group (ref)				
Vitality of minority langua	ge community [strong/weak (ref)]	-0.16	0.0019	-0.01	0.8914
Social support	Support from community resources				
	& public institutions	0.15	0.0038	0.07	0.307
	Support from nobody	0.32	0.0064	0.23	0.0981
	Support from family & friends (ref)				
Literacy level (reading) [po	por/good (ref)]	0.27	0.0000	0.26	0.0000
Hours spent watching TV [>14 hrs/<14 hrs (ref)]	0.15	0.0019	0.08	0.1319
Practice of sports	Practice sports sometimes	-0.15	0.0098	-0.13	0.0352
	Practice sports often	-0.28	0.0001	-0.27	0.0028
	Practice sports regularly (ref)				
Community visibility	Strong visibility	-0.11	0.0717	-0.13	0.0863
(visibility of language)	Medium visibility	-0.09	0.1055	-0.05	0.4906
	Weak visibility (ref)				
Low income cut-off [belov	v/above (ref)]	0.13	0.0245	0.25	0.0002
Rural/urban residence [rur	al/urban (ref)]	-0.07	0.171	-0.07	0.3319
Concentration of minority	group [high/weak to medium (ref)]	0.17	0.003	0.08	0.264
Interaction between sex	Age* post-secondary education	-0.28	0.0246	-0.25	0.0639
and education level	Age* high school education	0.04	0.6849	-0.28	0.024
		R ² : ().250	R ² : ().180

Table 5 Comparing Factors Associated with Minority Francophone Seniors' Self-rated Health with that of Anglophone Seniors

Discussion

According to the findings above, linguistic minority status combined with other factors affect the self-rated health of minority Francophone seniors living in Canada. However, it is surprising that linguistic minority status is not independently associated with self-rated health. Our study also confirmed the association between use (or increased use) of health services and declining (self-rated) health. This association even remained within the age group models. Finally, this study demonstrated that seniors' experience from both official language minority groups is similar, but also presents a few significant differences between Anglophones in Quebec and Francophones outside of Quebec. No significant differences were found between male and female seniors.

For official language minority seniors living in Canada, this study confirmed the association between their self-rated health and variables commonly known to determine health such as income, education, and other socio-economic status variables (World Health Organization, 2010). For minority Francophone seniors, strong *vitality of minority language community, sense of belonging to the francophone community,* strong *visibility of minority community,* and high *literacy levels* were independently positively associated with self-rated health. Conversely, self-rated health was negatively associated with living in high concentration minority community areas, finding it important to have health services in the minority language, receiving social support from community resources and public institutions, and using health services.

Under normal circumstances, living in high concentration areas for minority community members should be the source of increased health benefits such as reduced mortality and better health due to better access to health services in general and hopefully in the minority language (Stafford, Becares, & Nazroo, 2009; Pickett & Wilkinson, 2008). However, in the case of seniors living in rural areas and facing declining independence and deteriorating health, a move to the city is often prompted by the desire to access specialized services more readily within reasonable driving distances (Garretson, Walline, Heisler, & Townsend, 2010; Casey, Call, & Klinger, 2001). This trend of seniors moving to cities as a result of their declining health may lead to the false impression that high concentration areas are a risk factor for poorer health (Davenport, Rathwell, & Rosenberg, 2009). In fact, Francophone seniors living in a minority situation with poorer health status seek services where they are available and often move in assisted living situations available in higher concentration areas. It has also been argued that lack of health services in rural and remote areas does not necessarily translate into poor health. In fact, community social support, close ties as well as a deep and shared understanding of community may play an important role in the overall sense of health and well-being (Skinner et al., 2008). A study looking at health status and racial minority concentration found that there was no association for ethnic groups

except for older whites aged 65-74 years (Mellor & Milyo, 2004). In the current study, the association between concentration of minority language community and self-rated health remained for both Francophone age groups 50-64 years and 65 years and over. However, with Anglophones in the Quebec sample, no association was found between concentration of minority community and self-rated health. This finding corroborates other studies that have identified no association between area density of ethnic minority groups and self-rated health (Karlsen, Nazroo, & Stephenson, 2002). It appears therefore that other factors play a more important role than the concentration factor itself – factors such as the characteristics of the minority community environment which may include the visibility of the minority community or the vitality of the minority community, and the availability and accessibility of health services in the minority language.

It is clearly established in the literature that social support contributes significantly to health status. However, the question about who provides social support seems critical. As the study results suggest, support from community resources and public institutions, for example, may not be adequate in many cases. Although community support is often valued, it may not live up to the perceived expectations of residents. Looking at the impact of community support on health, Skinner et al. (2008) concluded that there is a great deal of complexity and ambiguity with regard to the understanding of community and the support role the community may play in the lives of seniors.

Among the sub-group of respondents who used health services, doctor services and nurse services, each service utilization variable was significantly associated with poorer self-rated health. In the literature, both using health services and not having access to health services have been found to be associated with poorer self-rated health. The association between use of health services or higher frequency of use of health services and poorer self-rated health may be due to the fact that those using health services are already in poor health (Cicero et al., 2009; Katz et al., 1997). On the other hand, not using health services as a result of not having access to health services has also been found to be associated with poorer selfrated health (Hong et al., 2004). The issue may lie in determining when not using health services is due to barriers to access rather than not accessing health services due to good health. However, in the Canadian context where universal healthcare is supposed to ensure access to health services to all, we can reasonably understand why not using health services in this study was associated with better self-rated health. Studies such as that of Turner et al. found that there was an 87% increase in the odds of reporting poor self-rated health among people without private health coverage in the U.S. compared with those with such additional health coverage (Goins, Hays, Landerman, & Hobbs, 2001). The relationship between access to health services, language, or other determinants, and self-rated health may be bidirectional as some studies have suggested. Just as these determinants affect selfrated health, so does self-rated health have an impact on them in return. For example, in a

New Zealand study, Flett and colleagues looked at the predictors of health care utilization in the local ethnic community of Maori elders and found that self-rated health was a significant predictor of doctor visits (Flett, Hirini, Long, & Millar, 2004). Prospective studies rather than cross-sectional studies such as this one may be more adequate in determining the direction of the association between health services use and self-rated health.

Not much research has been published with regard to the importance of receiving health services in the minority language. However, it is known in general that good, effective or satisfactory clinician-patient communication with seniors is associated with better health outcomes (Bluestein & Rutledge, 2006; Bayliss, Ellis, & Steiner, 2007; Miura, Kariyasu, Yamasaki, & Sumi, 2004). In fact, language barriers can lead to disparities in the health of minority populations compared to the general population (Health Canada, 2007; Diel, Westwick, Badgett, Sugarek, & Todd, 1993; Fiscella, Franks, Doesher, & Saver, 2002; Gerrish, 2000; Donaldson, 1986). This may explain why descriptive and multivariable analyses showed that seniors who considered that it was important to receive health services in the minority language tended to have poorer self-rated health than those who did not think that it was important. Importance given to access to health services in the minority language may be more indicative of a felt need, a deep desire to be served in the language in which seniors are most comfortable, rather than simply an insignificant or an unimportant desire, that these respondents consider that receiving health services in their language is an integral part of their quality health care. If minority Francophone seniors who find it important to have health services in the minority language are expressing a felt need that is not being met or satisfied, this lack of provision may actually contribute to their poorer health status.

With regard to age groups, our research did not show a marked difference between those 50-64 years old and those 65 years and over, except for an increased strength of the association generally noticeable for the older age group. This suggests that as age increases, so does the use of health services due to poorer health. This finding corroborates the universally accepted fact that with age comes declining health status (Chen, Cohen, & Kasen, 2007; Martel & Belanger, 2000; Rice & Feldman, 1983; Wise, 1997).

A comparison with minority Anglophone seniors living in Quebec based on the multivariable analysis models showed that the two linguistic groups may have in common their minority status and face similar challenges such as language issues with regard to access to and use of health services. However, their contexts are very different. Contrary to minority Francophone seniors who are spread over a larger geographic area, minority Anglophone population groups in Quebec enjoy a closer proximity to one another The Francophone population outside of Quebec may also be more diverse than the Anglophone population in Quebec. It is also important to note that the Anglophone population clustered around

Montreal is unique and only in New Brunswick is there an equivalent and comparable Francophone concentration. The rest of the Francophone population is often made up of small pockets of Francophones whose number is negligible. These contextual realities, among others, impact on the provision of, access to, and use of health services as well as on the appraisal of one's health. This may be helpful in explaining some of the ambiguities in the findings.

This study presents several limitations. The cross-sectional design prevents us from knowing the direction of the association and whether or not the independent variables preceded the outcome variable. We also found that we could not use many of the variables deemed important for this study because of a high number of missing cases. Questions that could have been asked to all the survey respondents were asked only to a few, hence limiting the usefulness of the questions. With a low R-square value of 0.250 the multiple linear regression model was able to explain only 25% of the variation in the outcome variable *self-rated health*. As indicated above, this is probably due to the fact that data on some key variables in the "need" component of the Andersen model of health services use were not available. Ideally, a multiple linear regression model should include continuous variables and not categorical variables. Multinomial logistic regression was considered. However, the high number of cells with small frequencies excluded such a possibility. As a result, the use of multiple linear regression with solely categorical variables might have impacted on the magnitude of the linear correlation between variables and on the low R-squares observed. Breakdown points for categorical variables recoded as binary or dummy variables may not have been adequately chosen and this may lead to bias or outliers (Blankmeyer, 2006). In this study, breakdown points were chosen with circumspection and attention was paid to frequency distribution before transforming variables with more than two categories into binary variables. Moreover, the versatility and robustness of multiple linear regressions still yielded a solid and adequate statistical model that met all the key assumptions as noted above. A final limitation is the fact that this study does not allow for comparability with the majority population since the survey was only carried out within the official language minority populations and not among the general Canadian population.

Conclusion

Despite these limitations, this study which benefits from a strong sampling design, confirms some of the common variables associated with self-rated health in vulnerable populations. However, it fails to build a more robust explanatory model that would explain more than 25% of the variance. Factors such as the use of health services, the concentration of the minority community, and the importance of health services in French, all of which are relevant in the Canadian context, were found to uniquely impact the self-rated health of minority Francophone seniors. Our study highlights the importance of key aspects of

official language minorities such as the sense of belonging to the community, the vitality of the minority community, and the concentration of the minority community as factors that affect seniors' self-rated health as well as access to and use of health services. Policies facilitating greater connectedness among seniors of official language minority status, and increased institutionalization of services and activities would enhance the vitality and minority density and, by the same token, help improve their health status. It is hoped that further studies will be carried out to generate a more in-depth understanding of how concentration of minority community and importance of health services in the minority language affect the self-rated health of official language minorities in Canada.

The health status of official language minority seniors throughout Canada might improve greatly by: improving the official language minority community linguistic environment, facilitating access to health services in the minority language, enhancing community vitality and community visibility, pooling minority language community resources together, and working towards an increased sense of belonging to the minority language community.

References

- ANDERSEN, Ronald, & John F. NEWMAN (1973). «Societal and individual determinants of medical care utilization in the United States», Milbank Memorial Fund Quarterly: Health and Society, vol. 51, no. 1, (Winter), p. 95-124.
- AUSTIN, Stephanie (2004). « Une étude sur le vécu des femmes francophones atteintes du cancer du sein », Canadian Woman Studies/Les cahiers de la femme, vol. 24, no. 1, p. 43-46.
- BAYLISS, Elizabeth, Jennifer ELLIS, & John F. STEINER (2007). «Barriers to self-management and quality-of-life outcomes in seniors with multimorbidities». Annals of Family Medicine, vol. 5, no. 5, p. 395-402. Available from URL: http://www.annfammed.org/cgi/reprint/5/5/395
- BLANKMEYER, Eric (2006). «How robust is linear regression with dummy variables?», Faculty Publications – Finance and Economics, vol. 2, p. 1-14. Available from URL: http://ecommons. txstate.edu/fiaefacp/2/
- BLUESTEIN, Daniel, & Carolyn M. RUTLEDGE (2006). «Perceived health and geriatric risk stratification: Observations from family practice», Canadian Family Physician, vol. 52, (May), p. 626-627. Available from URL: http://www.cfp.ca/cgi/reprint/52/5/626.pdf
- BOUCHARD, Louise, Anne GILBERT, Rodrigue LANDRY, & Kenneth DEVEAU (2006). «Social capital, health, and Francophone minorities», Canadian Journal of Public Health, vol. 97, supplement 2, (May-June), p. S16-S20.
- BOUCHARD, LOUISE, Isabelle GABOURY, Marie-Hélène CHOMIENNE, Anne GILBERT, & Lise DUBOIS (2009). «Health in language minority situation», Health Care Policy, vol. 4, no. 4, p. 36-42.
- BOWEN, Susan (2004). Language barriers within the Winnipeg Regional Health Authority: Evidence and implications, Winnipeg Regional Health Authority.

CASEY, Michele M., Kathleen THIEDE CALL, & Jill M. KLINGER (2001). «Are rural residents less likely to obtain recommended preventive healthcare services?», American Journal of Preventive Medicine, vol. 21, no. 3, (October), p. 182-188.

- CHEN, Henian, Patricia COHEN, & Stephanie KASEN (2007). «Cohort differences in self-rated health: Evidence from a three-decade, community-based, longitudinal study of women», American Journal of Epidemiology, vol. 166, no. 4, p. 439-446. Available from URL: http://aje.oxfordjournals.org/ cgi/reprint/166/4/439
- CICERO, Theodore G., Gordon WONG, Yuhong TIAN, Michael LYNSKEY, Alexandre TODOROV, & Keith ISENBERG (2009). «Co-morbidity and utilization of medical services by pain patients receiving opioid medications: Data from an insurance claims database», Pain, vol. 144, nos. 1-2, (July), p. 20-27.
- CITIZENSHIP AND IMMIGRATION CANADA. Sponsorship of parents, grandparents, adopted children and other relatives: The sponsor's guide (IMM 5196), Available from URL: http://www.cic.gc.ca/ english/information/applications/guides/5196e10.asp
- CORBEIL, Jean-Pierre, Claude GRENIER, & Sylvie LAFRENIÈRE (2006). Minorities speak up: Results of the Survey on the Vitality of the Official-Language Minorities, Ottawa, Statistics Canada.
- CRAWFORD, S. Michael, Violet SAUERZAPF, Robin HAYNES, Huifang ZHAO, David FORMAN, & Andrew P. JONES (2009). «Social and geographical factors affecting access to treatment of lung cancer», British Journal of Cancer, vol. 101, no. 6, p. 897-901. Available from URL: http://www. nature.com/bjc/journal/v101/n6/full/6605257a.html
- DAVENPORT, Jamie, Thomas A. RATHWELL, & Mark W. ROSENBERG (2009). «Aging in Atlantic Canada: Service-rich and service-poor communities», Healthcare Policy, vol. 5, no. 1, p. 145-60. Available from URL: http://www.ncbi.nlm.nih.gov/pmc/articles/PMC2732661/pdf/policy-05-e145. pdf?tool=pmcentrez
- DIEHL, Andrew K., Thomas J. WESTWICK, Robert G. BADGETT, Nancy J. SUGAREK, & KNOX H. TODD (1993). «Clinical and sociocultural determinants of gallstone treatment», The American Journal of the Medical Sciences, vol. 305, no. 6, p. 383-386.
- DONALDSON, Liam (1986). «Health and social status of elderly Asians: A community survey», British Medical Journal, vol. 293, p. 1079-1082.
- DUKE UNIVERSITY. Testing the assumptions of linear regression, [online], consulted May 23, 2010. Available from URL: http://www.duke.edu/~rnau/testing.htm
- FACIONE, Noreen C. (1999). «Breast cancer screening in relation to access to health services », Oncology Nursing Forum, vol. 26, no. 4, p. 689-696.
- FISCELLA, Kevin, Peter FRANKS, Mark P. DOESCHER, & Barry SAVER (2002). «Disparities in health care by race, ethnicity, and language among the insured: Findings from a national sample», Medical Care, vol. 40, p. 52-59.

FLETT, Ross, Paul HIRINI, Nigel LONG, & Michelle MILLAR (2004). «Predictors of health care utilization in community dwelling New Zealand Maori», South Pacific Journal of Psychology, vol. 15, no. 1, p. 1-10. Available from URL: http://spjp.massey.ac.nz/issues/2004-v15/v15_flett.pdf

- FRANZINI, Luisa, & Margherita GIANNONI (2010). «Determinants of health disparities between Italian regions», BMC Public Health, vol. 10, no. 296, p. 1-10. Available from URL: http://www.biomed-central.com/content/pdf/1471-2458-10-296.pdf
- FROHLICH, Katherine, Nancy Ross, & Chantelle RICHMOND (2006). «Health disparities in Canada today: Some evidence and a theoretical framework», Health Policy, vol. 79, no. 2-3, p. 132-143.
- GANY, Francesca, & Quyen NGO-METZGER (2007). «Language barriers in health care: Special supplement to the Journal of General Internal Medicine», Journal of General Internal Medicine, vol. 22, suppl. 2, (November).
- GARRETTSON, Mariana, Vera WALLINE, Janelle HEISLER, & Janet TOWNSEND (2010). «New medical schools engages rural communities to conduct regional health assessment», Family Medicine, vol. 42, no. 10, (November-December), p. 693-701.
- GERRISH, Kate (2001), «The nature and effect of communication difficulties arising from interactions between district nurses and South Asian patients and their carers», Journal of Advanced Nursing, vol. 33, no. 5, p. 566-574.
- GOINS, R. Turner, Judith C. HAYS, Laurence LANDERMAN, & Gerry HOBBS (2001). «Access to health care and self-rated health among community-dwelling older adults», Journal of Applied Gerontology, vol. 20, no. 3, p. 307-321. Available from URL: http://jag.sagepub.com/cgi/content/abstract/20/3/307
- GOVERNMENT OF CANADA, Canada's aging population, [online], consulted 23 june, 2010. Available from URL: http://dsp-psd.pwgsc.gc.ca/Collection/H39-608-2002E.pdf
- HEALTH CANADA (2007). Report to the Federal minister of health: Towards a new leadership for the improvement of health services in French. Available from URL: http://www.hc-sc.gc.ca/ahc-asc/alt_formats/hpb-dgps/pdf/olcdb-baclo/cccfsm/2007-cccfsm/2007-cccfsm-eng.pdf
- HONG, Tantina, Eugene ODDONE, Kevin WEINFURT, Joelle FRIEDMAN, Kevin SCHULMAN, & Hayden BOSWORTH (2004). «The relationship between perceived barriers to healthcare and self-rated health», Psychology, Health & Medicine, vol. 9, no. 4, p. 476-482. Available from URL: http://www. informaworld.com/smpp/239785680-49164219/content-db=all-content=a713997438
- HOR, Ching-Lai, Simon J. WATSON, & Shanti MAJITHIA (2005). «Analyzing the impact of weather variables on monthly electricity demand», IEEE Transactions on Power Systems, vol. 20, no. 4, Available from URL: http://ieeexplore.ieee.org/stamp/stamp.jsp?tp=&arnumber=1525139
- HUMAN RESOURCES AND SKILLS DEVELOPMENT CANADA, Life expectancy at birth, [online], consulted 10 May, 2010. Available from URL: http://www4.hrsdc.gc.ca/.3ndic.1t.4r@-eng.jsp?iid=3
- KARLSEN, Saffron, James Y. NAZROO, & Rob STEPHENSON (2002). «Ethnicity, environment and health: Putting ethnic inequalities in health in their place», Social Science and Medicine, vol. 55, no. 9, p. 1647-1661.

KATZ, Steven J., Ronald C. KESSLER, Richard G. FRANK, Philip LEAF, Elizabeth LIN, & Mark EDLUND (1997). «The use of outpatient mental health services in the United States and Ontario: the impact of mental morbidity and perceived need for care», American Journal of Public Health, vol. 87, no. 7, p. 1136-1143. Available from URL: http://ajph.aphapublications.org/cgi/reprint/87/7/1136

- KATZMARZYK, Peter T., & I-Min LEE (2012). «Sedentary behaviour and life expectancy in the USA: A cause-deleted life table analysis», BMJ Open, vol. 2, no. 4. Available from URL: http://bmjopen. bmj.com/content/2/4/e000828.full?sid=46f88344-fd2f-4824-9796-978fea29d201
- LEKANDER, Mats, Stig ELOFSSON, Ing-Marie NEVE, Lars-Olof HANSSON, & Anna-Lena UNDÉN (2004). «Self-rated health is related to levels of circulating cytokines», Psychosomatic Medicine, vol 66, no. 4, p. 559-563. Available from URL: http://www.psychosomaticmedicine.org/content/66/4/559. full.pdf+html
- MARMEN, Louise, & Sylvain Delisle (2003). «Healthcare in French outside Quebec», Canadian Social Trends, Statistics Canada, Catalogue 11-008, vol. 71, (Winter), p. 24-27.
- MARTEL, Laurent, & Alain BÉLANGER (2000). «Dependence-free life expectancy in Canada», Canadian Social Trends, Statistics Canada, Catalogue 11-008, vol. 58, (Fall), p. 26-29. Available from URL: http://www.statcan.gc.ca/pub/11-008-x/2000002/article/5167-eng.pdf
- MAVADDAT, Nahal, Ann Louise KINMONTH, Simon SANDERSON, Paul SURTEES, Sheila BINGHAM, & Kay Tee KHAW (2010). «What determines self-rated health (SRH)? A cross-sectional study of SF-36 health domains in the EPIC-Norfolk cohort», Journal of Epidemiology & Community Health, (June 15), p. 1-7. Available from URL: http://jech.bmj.com/content/early/2010/06/15/ jech.2009.090845.full.pdf
- MELLOR, Jennifer, & Jeffrey MILVO (2004). «Individual health status and racial minority concentration in US states and counties», Am J Public Health, vol. 94, no. 6, (June), p. 1043-1048.
- MIURA, Hiroko, Makoto KARIYASU, Kiyoko YAMASAKI, & Yasunori SUMI (2004). «Physical, mental and social factors affecting self-rated verbal communication among elderly individuals», Geriatrics and Gerontology International, vol. 4, no. 2, (June), p. 100-104. Available from URL: http://www3. interscience.wiley.com/journal/118810326/abstract?CRETRY=1&SRETRY=0
- PHILLIPS, Owen (2004). «Using bootstrap weights with Wes Var and SUDAAN», Statistics Canada Research Data Sentres Information and Technical Bulletin, vol. 1, no. 2, (Fall), Available from URL: http://www.statcan.gc.ca/pub/12-002-x/2004002/pdf/4228624-eng.pdf
- PICKETT, Kate E., & Richard G. WILKINSON (2008). «People like us: Ethnic group density effects on health», Ethnicity & Health, vol. 13, no. 4, (September), p. 321-334.
- PIRES, Ana, & Isabel RODRIGUES (2007). «Multiple linear regression with some correlated errors: classical and robust methods», Statistics of Medecine, vol. 26, no. 15, (July 10), p. 2901-2918.
- PLOUFFE, Louise A. (2003). «Addressing social and gender inequalities in health among seniors in Canada», Cad. Saúde Pública, vol. 19, no. 3, (May-June), p. 855-860.
- Ponce, Ninez, Leighton Ku, William CUNNINGHAM, & E. Richard BROWN (2006). «Language barriers to health care access among Medicare beneficiaries», Inquiry Journal, vol. 43, no. 1, (March), p. 66-76.

PUBLIC HEALTH AGENCY OF CANADA, Seniors falls, [online], consulted 10 May, 2010. Available from URL: http://www.phac-aspc.gc.ca/seniors-aines/pubs/seniors_falls/foreword_e.htm#statistics

- RICE, Dorothy P., & Jacob J. FELDMAN (1983). «Living longer in the United States: Demographic changes and health needs of the elderly», Milbank Memorial Fund Quarterly. Health and Society, vol. 61, no. 3, (Summer), p. 362-396. Available from URL: http://www.jstor.org/pss/3349863
- SCHYVE, Paul M. (2007). «Language differences as a barrier to quality and safety in health care: The joint commission perspective», Journal of General Internal Medicine, vol. 22, suppl. 2, p. 360-361.
- SMEDLEY, Brian D., Adrienne Y. STITH, & Alan NELSON (2003). «Unequal treatment: Confronting racial and ethnic disparities in health care», Washington, National Academies Press.
- SKINNER, Mark W., Mark W. ROSENBERG, Sarah A. LOVELL, James R. DUNN, John C. EVERITT, Neil HANLON, & Thomas A. RATHWELL (2008). «Services for seniors in small-town Canada: The paradox of community», Canadian Journal of Nursing Research, vol. 40, no. 1, (March), p. 80-101.
- SOLIS, Julia M., Gary MARKS, Melinda GARCIA, & David SHELTON (1990). «Acculturation, access to care, and the use of preventive services by Hispanics: Findings from HHANES 1982-84», American Journal of Public Health, vol. 80, suppl., p. 11-19.
- STAFFORD, Mai, Laia BECARES, & James NAZROO (2009). «Objective and perceived ethnic density and health: Findings from a United Kingdom general population survey», American Journal of Epidemiology, vol. 170, no. 4, p. 484-493.
- STATISTICS CANADA, Low-income cut-offs, [online], consulted 17 april, 2010. Available from URL: http://www.statcan.gc.ca/bsolc/olc-cel/olc-cel?catno=13-551-X&lang=eng
- STATISTICS CANADA, Life expectancy at birth by sex, by province, [online], consulted 10 May, 2010. Available from URL: http://www40.statcan.gc.ca/l01/cst01/health26-eng.htm
- STEIN, Judith A., & Sarah A. Fox (1990). «Language preference as an indicator of mammography use among Hispanic women», Journal of the National Cancer Institute, vol. 82, no. 21, p. 1715-1716.
- SUWAL, Juhee J, (2007). «Health and mental health of visible minority seniors and their health care utilization pattern», Department of Family Medecine, University of Alberta, Presentation at the 35th NAPCRG Conference, Vancouver, BC, October.
- THE CANADIAN HEALTH SERVICES RESEARCH FOUNDATION, Myth: The aging population will overwhelm the healthcare system, Available from URL: http://www.cfhi-fcass.ca/Migrated/PDF/myth5_e.pdf
- WILKINS, Russel, Jean-Marie BERTHELOT, & Edward NG (2002). «Trends in mortality by neighbourhood income in urban Canada from 1971 to 1996», Supplement to Health Reports, Statistics Canada, Catalogue 82-003, vol. 13, p. 45-72.

WISE, David A. (1997). «Retirement against the demographic trend: more older people living longer, working less, and saving less», Demography, vol. 34, no. 1, (February), p. 83-95. Available from URL: http://www.ncbi.nlm.nih.gov/pubmed/9074833

168

- WORLD HEALTH ORGANIZATION, Health impact assessment: the determinants of health, [online], consulted 27 April, 2010. Available from URL: http://www.who.int/hia/evidence/doh/en/index.html
- YOUNG, JOSEPH T., JANE MENKEN, Jill WILLIAMS, Nizam KHAN, & Randall S. KUHN (2006). «Who receives healthcare? Age and sex differentials in adult use of healthcare services in rural Bangladesh», World Health & Population, vol. 8, no. 2, p. 83-100.

Keywords

health determinants, minority status, self-rated health, linguistic minorities, older adults

Mots clés

déterminants de la santé, statut minoritaire, santé perçue, minorités linguistiques, aînés

Contact

Hubert Tote Alimezelli ali.tote@usask.ca

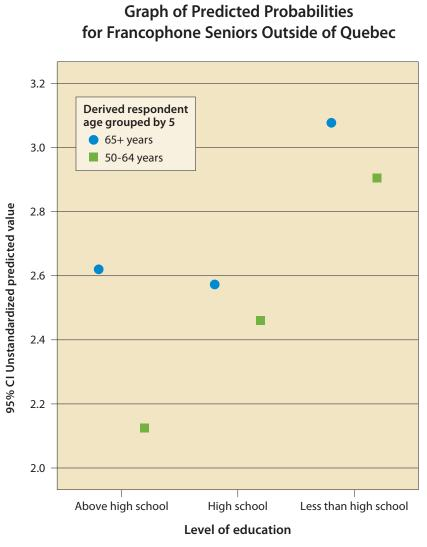
Anne Leis anne.leis@usask.ca

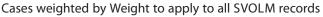
Chandima Karunanayake cpk646@mail.usask.ca

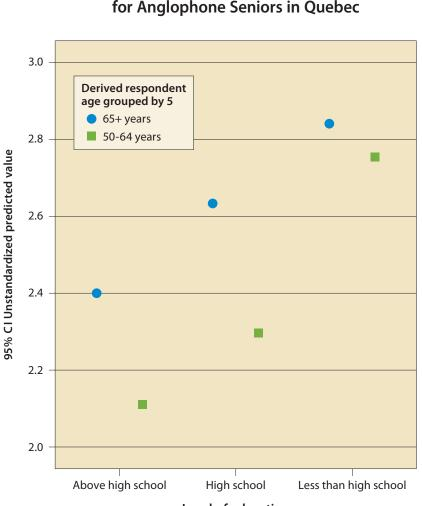
Wilfrid Denis wdenis@stmcollege.ca Figure 1

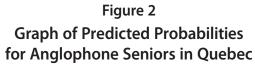
169

Appendix









Level of education

Cases weighted by Weight to apply to all SVOLM records